VHERE SI



- ▶ 99th out of 400+ air carrier airports nationwide
- Largest of 6 air carrier airports along Gulf Coast between (not including) New Orleans and Jacksonville
 - Gulfport (169)
 - ► Mobile (162)
 - ▶ Pensacola (99)
 - ▶ Destin-Ft. Walton Beach (142)
 - ▶ Panama City (155)
 - ► Tallahassee (147)
- (Approximately 313 miles between Gulfport and Tallahassee)





Airlines Serving PNS Offer Customers Nonstop Service to seventeen Airport Markets

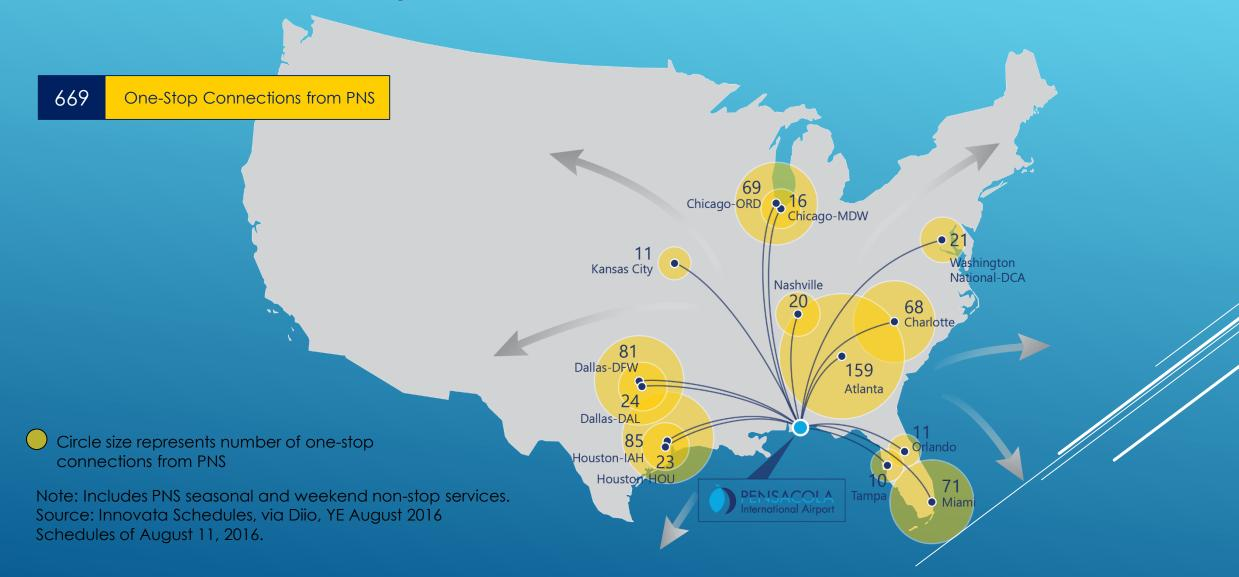


Businesses Need The World to Connect To Them

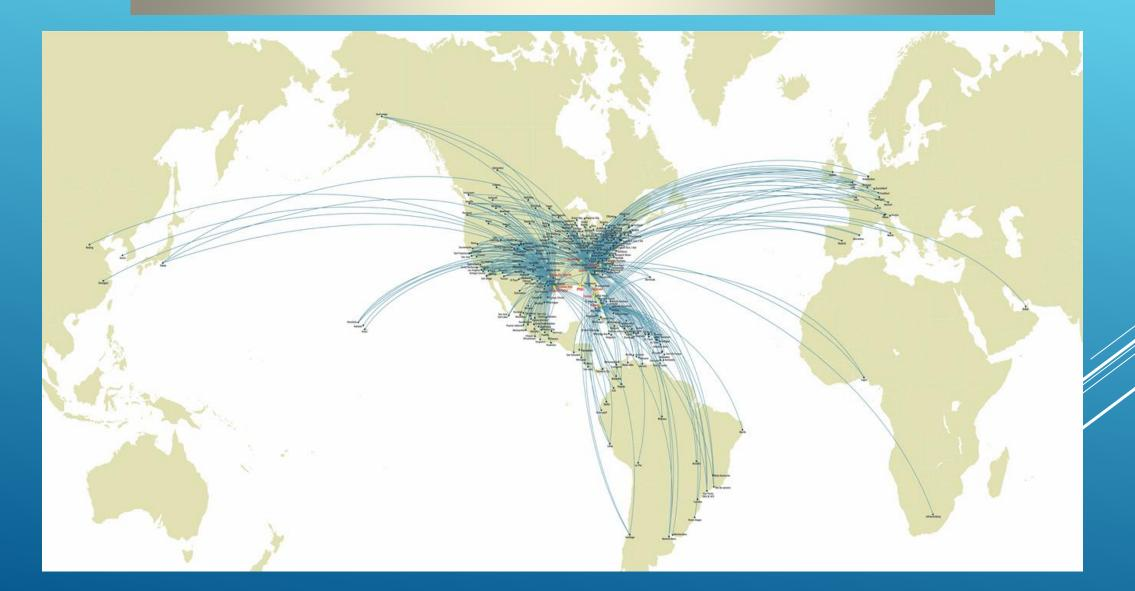
Pensacola.... You Can Get <u>Here</u> From <u>There</u>!



In 2017, Airlines at PNS Offer Non-stop Service to Seventeen Airport Markets Providing One-stop Service to over 300 Unique Markets Around the Globe

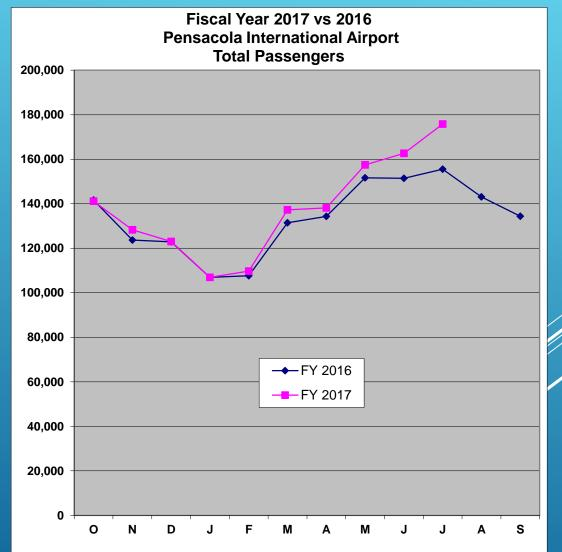


All Airlines – One Connection



October - July







Average Fares for 1st Quarter 2017

Airport	Airport Ranking	Average Fare
Pensacola	99	\$443.24
Tallahassee	147	\$545.05
Ft. Walton	142	\$460.70
Panama City	155	\$463.35
Mobile	162	\$507.43
Gulfport-Biloxi	169	\$462.71

National Average Fare: \$351.85

- Larger population base served by other airports
- Greater number of low cost carriers in those markets

*Source: Bureau of Transportation Statistics - All Airports - July 25, 2017

Concession Revenue – FY Oct - Jul

Parking RevenueFY'15FY'16\$4,584,526\$4,794,211\$4,963,901

News & Gifts RevenueFY'15FY'16\$225,452\$207,995\$227,384

Rental Car RevenueFY'15FY'16FY'17\$2,792,967\$2,795,351\$2,960,640

Food & Beverage SalesFY'15FY'16\$2,669,958\$3,341,485\$3,505,941

Food & Beverage RevenueFY'15FY'16FY'17\$321,403\$414,148\$436,292



Project Update





Cargo Operations



UPS operates an A-300F to SDF Worldport nightly except weekends, <u>AND</u> operates a B-757 to New Orleans nightly except weekends.

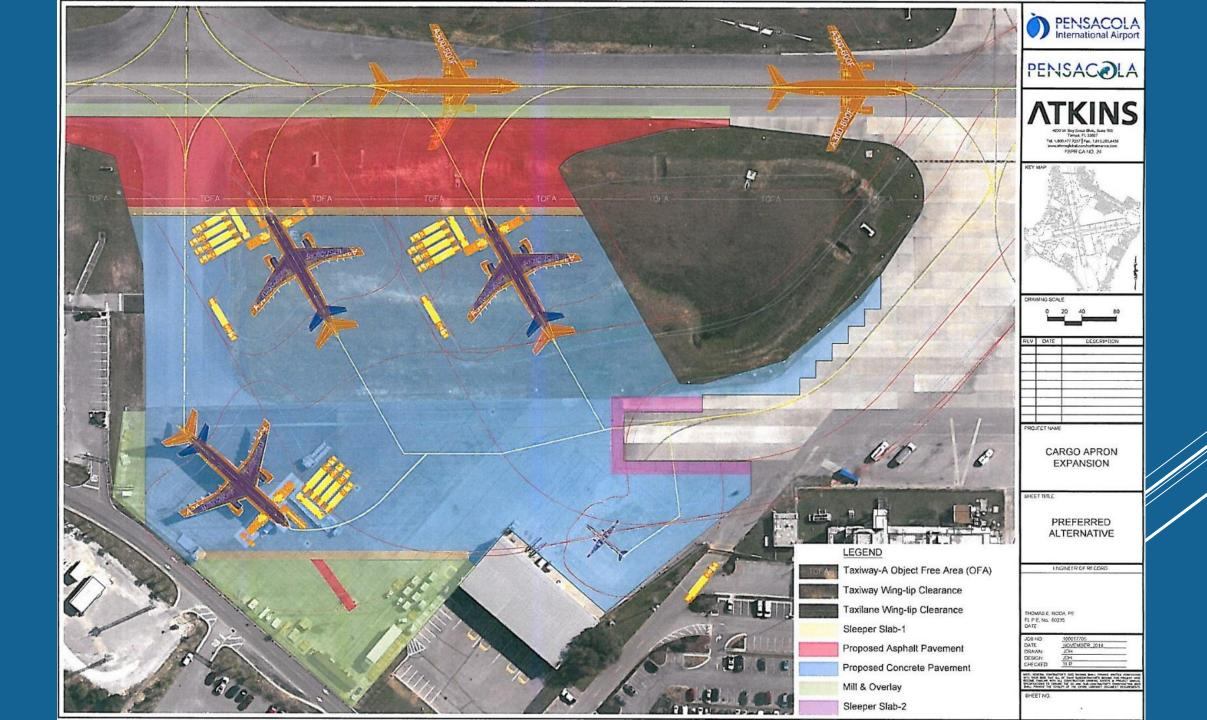
Subair operates two BE-1900 to ATL nightly.

UPS affiliate operates Caravan to GPT nightly except Saturdays and Sundays.

In FY'11, moved 614,666 lbs of freight

In FY'16, moved 13,249,266 lbs of freight



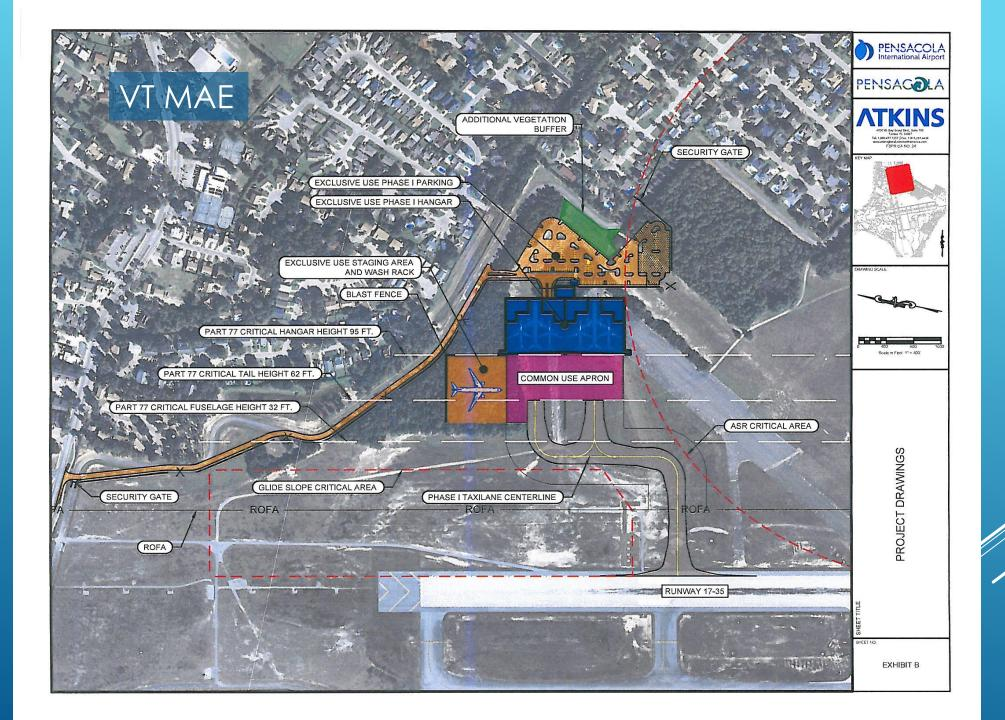




Allows flexibility with current operator

Provides space for possible second operator





http://flypensacola.com



727.520.8181 www.aerophoto.com MRO Hangar (Pensacola International Airport) Image # 65 Date 09.05.17



727.520.8181 www.aerophoto.com

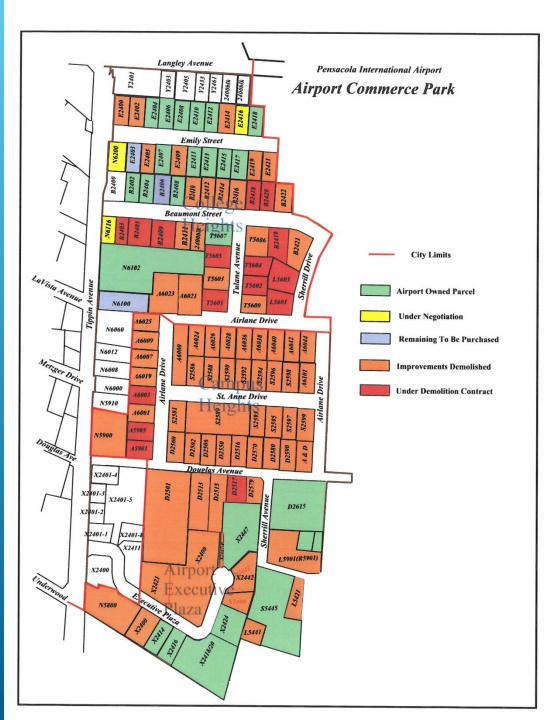
41497

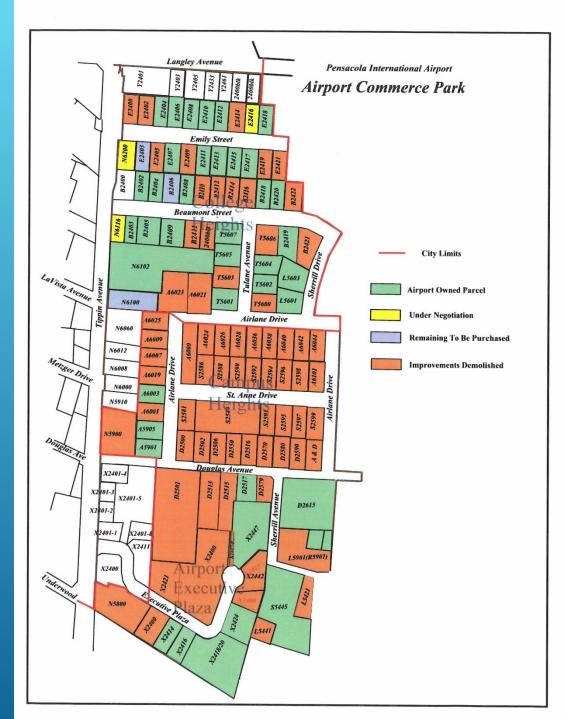
MRO Hangar (Pensacola International Airport)

Image # 65 Date 08.01.17 115 Parcels Acquired as of June 2017
24 Commercial
91 Residential
6 Parcels Remain
4 Residential
2 Commercial
All acquisitions done in accordance with the Uniform Relocation Act

Able to secure \$1,400,000 appropriation in State budget with Mayoral assistance









Master Plan Update

Master Planning Process Inventory Existing Conditions Forecast Growth Review Existing Facility For Growth Needs Develop Possible Alternatives To Meet Growth Needs Develop A Financial Plan http://www.pnsmasterplan.com/

> Events Downloads

ECONOMIC IMPACT

Direct Impact

- Revenue generated as a result of airport employment and airport businesses
 - Employee payroll
 - ► Approximately 1,400 individuals employed at airport
 - Goods and services purchased by airport businesses
 - Funds spent on capital improvements
 - Approximately four to five million dollars spent per year (includes grants)

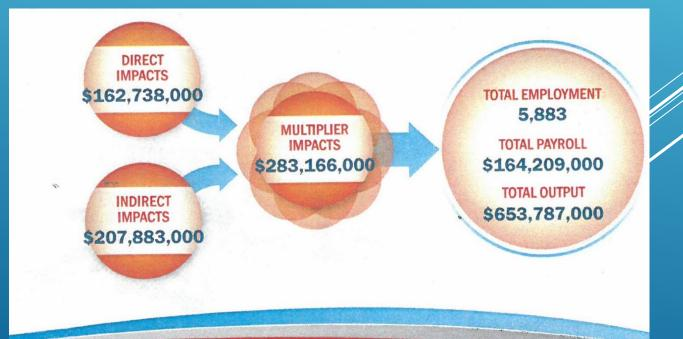
Indirect Impact

- Revenue generated in the community by those individuals who use the airport (i.e. food, lodging, entertainment, shopping)
 - ► Tourists
 - Business Travelers
- Induced Impact
 - Multiplier effect of money generated from the direct and indirect impacts



Pensacola International Airport (PNS)

According to the Florida Department of Transportation, when all sources of economic activity are considered, including the multiplier effect, Pensacola International Airport provides the following annual benefits:



VHERE SI

